

Annual Financial Report June 30, 2019 Magnolia Science Academy San Diego (No. 0698)





TABLE OF CONTENTSJUNE 30, 2019

INDEPENDENT AUDITOR'S REPORT	1
FINANCIAL STATEMENTS	
Statement of Financial Position	4
Statement of Activities	5
Statement of Cash Flows	6
Statement of Functional Expenses	7
Notes to Financial Statements	8
SUPPLEMENTARY INFORMATION	
Local Education Agency Organization Structure	26
Schedule of Average Daily Attendance	27
Schedule of Instructional Time	28
Reconciliation of Annual Financial Report With Audited Financial Statements	29
Note to Supplementary Information	30
INDEPENDENT AUDITOR'S REPORTS	
Report on Internal Control Over Financial Reporting and on Compliance and Other	
Matters Based on an Audit of Financial Statements Performed in Accordance With	
Government Auditing Standards	32
Report on State Compliance	34
SCHEDULE OF FINDINGS AND QUESTIONED COSTS	
Summary of Auditor's Results	38
Financial Statement Findings	39
State Awards Findings and Questioned Costs	40
Summary Schedule of Prior Audit Findings	41
Management Letter	42



CPAs & BUSINESS ADVISORS

INDEPENDENT AUDITOR'S REPORT

Governing Board Magnolia Science Academy San Diego (A California Nonprofit Public Benefit Corporation) San Diego, California

Report on the Financial Statements

We have audited the accompanying financial statements of Magnolia Science Academy San Diego (MSA San Diego) (A California Nonprofit Public Benefit Corporation), which are comprised of the statement of financial position as of June 30, 2019 and 2018, and the related statements of activities, cash flows and functional expenses for the year then ended, and the related notes to the financial statements.

Management's Responsibility for the Financial Statements

Management is responsible for the preparation and fair presentation of these financial statements in accordance with accounting principles generally accepted in the United States of America; this includes the design, implementation, and maintenance of internal control relevant to the preparation and fair presentation of financial statements that are free from material misstatement, whether due to fraud or error.

Auditor's Responsibility

Our responsibility is to express an opinion on these financial statements based on our audit. We conducted our audit in accordance with auditing standards generally accepted in the United States of America and the standards applicable to financial audits contained in *Government Auditing Standards*, issued by the Comptroller General of the United States; and the 2018-2019 Guide for Annual Audits of K-12 Local Education Agencies and State Compliance Reporting, issued by the California Education Audit Appeals Panel as regulations. Those standards require that we plan and perform the audit to obtain reasonable assurance about whether the financial statements are free from material misstatement.

An audit involves performing procedures to obtain audit evidence about the amounts and disclosures in the financial statements. The procedures selected depend on the auditor's judgment, including the assessment of the risks of material misstatement of the financial statements, whether due to fraud or error. In making those risk assessments, the auditor considers internal control relevant to MSA San Diego's preparation and fair presentation of the financial statements in order to design audit procedures that are appropriate in the circumstances, but not for the purpose of expressing an opinion on the effectiveness of MSA San Diego's internal control. Accordingly, we express no such opinion. An audit also includes evaluating the appropriateness of accounting policies used and the reasonableness of significant accounting estimates made by management, as well as evaluating the overall presentation of the financial statements.

We believe that the audit evidence we have obtained is sufficient and appropriate to provide a basis for our audit opinion.

Opinion

In our opinion, the financial statements referred to above present fairly, in all material respects, the respective financial position of MSA San Diego, as of June 30, 2019 and 2018, and the changes in its net assets, and its cash flows for the year then ended in accordance with accounting principles generally accepted in the United States of America.

Other Matters

Other Information

Our audit was conducted for the purpose of forming an opinion on the financial statements as a whole. The accompanying supplementary information as listed on the table of contents are presented for purposes of additional analysis and are not a required part of the financial statements.

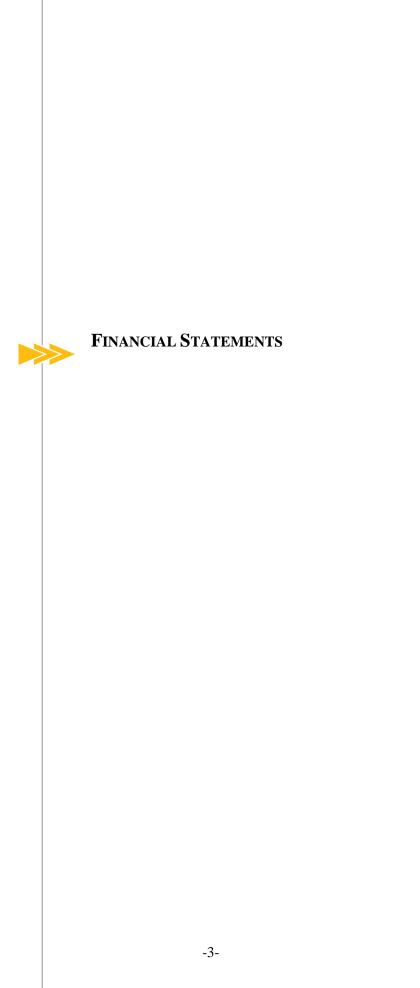
The accompanying supplementary information is the responsibility of management, and was derived from, and relates directly to the underlying accounting and other records used to prepare the financial statements. Such information has been subjected to the auditing procedures applied in the audit of the financial statements and certain additional procedures, including comparing and reconciling such information directly to the underlying accounting and other records used to prepare the financial statements or to the financial statements themselves, and other additional procedures in accordance with auditing standards generally accepted in the United States of America. In our opinion, the accompanying supplementary information is fairly stated, in all material respects, in relation to the financial statements as a whole.

Other Reporting Required by Government Auditing Standards

In accordance with *Government Auditing Standards*, we have also issued our report dated December 15, 2019, on our consideration of MSA San Diego's internal control over financial reporting and on our tests of its compliance with certain provisions of laws, regulations, contracts, and grant agreements and other matters. The purpose of that report is solely to describe the scope of our testing of internal control over financial reporting and compliance and the results of that testing, and not to provide an opinion on the effectiveness of MSA San Diego's internal control over financial reporting or on compliance. That report is an integral part of an audit performed in accordance with *Government Auditing Standards* in considering MSA San Diego's internal control over financial reporting and compliance.

Eader Bailly LLP

Rancho Cucamonga, California December 15, 2019



STATEMENT OF FINANCIAL POSITION

(With comparative financial information at June 30, 2018)

JUNE 30, 2019

	2019	2018		
Assets				
Current Assets				
Cash and cash equivalents	\$ 235,322	\$	657,784	
Accounts receivable	133,499		271,945	
Intercompany receivable	116,401		-	
Prepaid expenses and other current assets	 291		128,519	
Total Current Assets	485,513		1,058,248	
Non-Current Assets				
Investments in LLC	198,191		198,191	
Restricted cash	106,607		106,607	
Property and equipment	667,450		667,450	
Less: accumulated depreciation	(387,776)		(372,561)	
Total Non-Current Assets	 584,472		599,687	
Total Assets	\$ 1,069,985	\$	1,657,935	
Liabilities				
Current Liabilities				
Accounts payable	\$ 351,753	\$	137,405	
Intercompany payable	 223,766		215,638	
Total Current Liabilities	575,519		353,043	
Long-Term Obligations				
Non-current portion of long-term obligation	 151,806		151,806	
Total Liabilities	727,325		504,849	
Net Assets				
Without donor restrictions				
Designated	237,447		349,323	
Unrestricted	 105,213		803,763	
Total Net Assets	 342,660		1,153,086	
Total Liabilities and Net Assets	\$ 1,069,985	\$	1,657,935	

STATEMENT OF ACTIVITIES

(With comparative financial information at June 30, 2018)

FOR THE YEAR ENDED JUNE 30, 2019

Revenues		2019		2018
Local Control Funding Formula	\$	2,946,503	\$	2,947,210
Federal revenue	φ	2,940,303	φ	2,947,210
State revenue		544,317		788,908
Local revenue		93,070		99,365
Total Revenues		3,691,251		3,953,078
Expenses				
Program services		2,704,240		2,173,624
Management and general		1,797,437		1,875,054
Total Expenses		4,501,677		4,048,678
Change in Net Assets		(810,426)		(95,600)
Net Assets, Beginning of Year		1,153,086		1,248,686
Net Assets, End of Year	\$	342,660	\$	1,153,086

STATEMENT OF CASH FLOWS

(With comparative financial information at June 30, 2018)

FOR THE YEAR ENDED JUNE 30, 2019

	2019			2018		
Cash Flows From Operating Activities						
Change in net assets	\$	(810,426)	\$	(95,600)		
Adjustments to reconcile change in net assets to net						
cash provided by operating activities						
Depreciation expense		15,216		30,567		
Changes in operating assets and liabilities						
(Increase) Decrease in accounts receivable		138,446		(21,283)		
(Increase) in intercompany receivable		(116,401)		11,025		
Decrease in prepaid expenses		128,228		117,518		
(Decrease) in security deposits		-		25,000		
Increase in accounts payable		214,348		976		
(Decrease) in intercompany payable		8,127		185,876		
Net Cash Provided (Used) by Operating						
Activities		(422,462)		254,079		
Cash Flows From Investing Activities						
Capital contribution in LLC's		-		(198,191)		
Capital expenditures		-		(18,165)		
Net Cash Used by Investing Activities		-		(216,356)		
Net Decrease in Cash		(422,462)		37,723		
Cash, Beginning of Year		657,784		620,061		
Cash, End of Year	\$	235,322	\$	657,784		
Supplemental cash flow disclosure						
Cash paid during the period for interest	\$		\$	-		

STATEMENT OF FUNCTIONAL EXPENSES (With comparative financial information at June 30, 2018)

FOR THE YEAR ENDED JUNE 30, 2019

- Personnel		Program Services		anagement Id General	Total Expenses		
Salaries and wages	\$	1,570,424	\$	366,001	\$	1,936,425	
Employee benefits	φ	272,446	φ	500,001	φ	272,446	
		,		-		,	
Payroll taxes Total Personnel		538,852		87,532		626,384	
		2,381,722		453,533		2,835,255	
Operating				51.000		51 200	
Fees for services		-		51,209		51,209	
Advertising and promotions		-		4,798		4,798	
Office expenses		15,897		10,098		25,995	
Information technology		5,511		-		5,511	
Occupancy		-		819,818		819,818	
Travel		-		7,794		7,794	
Conferences and meeting		-		4,179		4,179	
Depreciation		15,216		-		15,216	
Insurance		-		20,103		20,103	
Other expenses		105,272		24,813		130,085	
Capital outlay		66,860		-		66,860	
Special Education Local Plan Area fees		60,655		-		60,655	
Instructional materials		52,691		-		52,691	
Nutrition		3,667		-		3,667	
District oversight fees		31,196		-		31,196	
Management fees		-,		401,092		401,092	
Total Operating		356,965		1,343,904		1,700,869	
Total Functional Expenses	\$	2,738,687	\$	1,797,437	\$	4,536,124	

NOTES TO FINANCIAL STATEMENTS JUNE 30, 2019

NOTE 1 – PRINCIPAL ACTIVITY AND SIGNIFCANT ACCOUNTING POLICIES

Organization

Magnolia Science Academy San Diego

Charter school number authorized by the State: 0698

Magnolia Science Academy San Diego, formerly Momentum Middle Charter School (MSA San Diego) is a charter school located in San Diego, California that provides educational activities for students in grades sixth through ninth serving approximately 404 students. The School offers a rich academic program with elective classes, tutoring, and after school clubs. It was the most improved middle school according to all API scores in the year 2007. The School was created under the approval of the San Diego Unified School District (SDUSD) and the California State Board of Education, and receives public per-pupil funding to help support their operation. The School is economically dependent on Federal and State funding.

Magnolia Educational and Research Foundation

MSA San Diego is an integral part of Magnolia Educational and Research Foundation (Foundation), which also serves as MSA San Diego's Charter School Management Organization (CMO) that manages MSA San Diego's nonacademic operation such as financial, general administration, and human resource management. MSA San Diego's financial statements are included in the consolidated financial statements of Magnolia Educational and Research Foundation.

Administrative support provided to the individual schools and accounted for separately within the financial statements. School support uses a tier expense allocation structure based on student enrollment to calculate expenses to be charged out on each charter school.

MPM San Diego, LLC

MERF formed the MPM San Diego, LLC (the LLC) exclusively for the acquisition of property and assets of Magnolia Science Academy Charter Schools, for charitable purposes as specified in Section 501(c)(3) of the Internal Revenue Service. The Magnolia Science Academy San Diego (MSA-SD) makes lease payments to the LLC, in accordance with the lease agreement specifically for the MSA-SD Project. Accordingly, the financial activities of the LLC have been included in the consolidated financial statements of MERF. MPM Inc. is the sole member of the LLC.

Comparative Financial Information

The accompanying financial statements include certain prior-year summarized comparative information in total but not by net asset class. Such information does not include sufficient detail to constitute a presentation in conformity with accounting principles generally accepted in the United States of America (GAAP). Accordingly, such information should be read in conjunction with the Charter School's audited financial statements for the year ending June 30, 2018.

NOTES TO FINANCIAL STATEMENTS JUNE 30, 2019

Cash and Cash Equivalents

The Charter School considers all cash and highly liquid financial instruments with original maturities of three months or less, and which are neither held for nor restricted by donors for long-term purposes, to be cash and cash equivalents.

Receivables and Credit Policies

Accounts receivable consist primarily of noninterest-bearing amounts due for educational programs. Management determines the allowance for uncollectable accounts receivable based on historical experience, an assessment of economic conditions, and a review of subsequent collections. Accounts receivable are written off when deemed uncollectable.

Intercompany Receivable/Payable

Intercompany receivable/payable results from a net cumulative difference between resources provided by the Central Office account to each charter school and reimbursement for those resources from each charter school to the Central Office account. Operating transfers include certain costs of shared liabilities and shared assets between the Charter School.

Prepaid Expenses/Security Deposit

Prepaid expenses represent amounts paid in advance of receiving goods or services. The Charter School has reported prepaid items either when purchased or during the benefiting period. Security deposits represent amounts paid per the rental agreement of facilities that will not be returned within one year and are recorded as non-current assets.

Fixed Assets

Fixed assets additions over \$5,000 are recorded at cost, or if donated, at fair value on the date of donation. Depreciation and amortization are computed using the straight-line method over the estimated useful lives of the assets ranging from 3 to 30 years, or in the case of capitalized leased assets or leasehold improvements, the lesser of the useful life of the asset or the lease term. When assets are sold or otherwise disposed of, the cost and related depreciation or amortization are removed from the accounts, and any remaining gain or loss is included in the statement of activities. Cost of maintenance and repairs that do not improve or extend the useful lives of the respective assets are expensed currently.

The Charter School reviews the carrying values of fixed assets for impairment whenever events or circumstances indicate that the carrying value of an asset may not be recoverable from the estimated future cash flows expected to result from its use and eventual disposition. When considered impaired, an impairment loss is recognized to the extent carrying value exceeds the fair value of the asset. There were no indicators of asset impairment during the year ended June 30, 2019.

NOTES TO FINANCIAL STATEMENTS JUNE 30, 2019

Net Assets

Net assets, revenues, gains, and losses are classified based on the existence or absence of donor or grantor restrictions. Accordingly, net assets and changes therein are classified and reported as follows:

Net Assets Without Donor Restrictions – Net assets available for use in general operations and not subject to donor restrictions. Net assets without donor restrictions also include the investment in property and equipment, net of accumulated depreciation. The Charter School's policy is to designate funds without restriction at the discretion of the board of directors. The board of directors has designated net assets without donor restrictions for the following uses:

Designated for Discretionary State Grants – Amounts remaining from annual spendable income of board-designated for discretionary grants.

Net Assets With Donor Restrictions – Net assets subject to donor (or certain grantor) restrictions. Some donor imposed (or grantor) restrictions are temporarily in nature, such as those that will be met by the passage of time or other events specified by the donor. Other donor restrictions are perpetual in nature, where the donor stipulates that resources be maintained in perpetuity. The Charter School reports contributions restricted by donors as increases in net assets with donor restrictions if they are received with donor stipulations that limit the use of the donated assets. When a donor restriction expires, that is, when a stipulated time restriction ends, or purpose restriction is accomplished, net assets with donor restrictions are reclassified to net assets without donor restrictions and reported in the statements of activities as net assets released from restrictions. As of June 30, 2019, the Charter School has no net assets with donor restrictions.

Revenue and Revenue Recognition

Revenue is recognized when earned. Operating funds for the Charter School are derived principally from state and federal sources. The Charter School receives state funding based on each of the enrolled student's average daily attendance (ADA) in its school. The Charter School receives federal grants, which are paid through the California Department of Education or other state agencies. Revenues related to these federal grants are recognized when qualifying expenses have been incurred and when all other grant requirements have been met. Unrestricted support given by the state is recognized as revenue when received. Any such funds received in advance are deferred to the applicable period in which the related services are performed, or expenditures are incurred, respectively.

Contributions are recognized when cash, securities or other assets, an unconditional promise to give, or notification of a beneficial interest is received. Conditional promises to give are not recognized until the conditions on which they depend have been substantially met.

Donated Services and In-Kind Contributions

Volunteers contribute significant amounts of time to program services, administration, and fundraising and development activities; however, the financial statements do not reflect the value of these contributed services because they do not meet recognition criteria prescribed by generally accepted accounting principles. Contributed goods are recorded at fair value at the date of donation. Donated professional services are recorded at the respective fair values of the services received. No significant contributions of such goods or services were received during the year ended June 30, 2019.

NOTES TO FINANCIAL STATEMENTS JUNE 30, 2019

Functional Allocation of Expenses

The costs of providing the various program and supporting services have been summarized on a functional basis in the statements of activities and the statements of functional expenses. Accordingly, certain costs have been allocated among the programs and supporting services benefited.

The financial statements report expenses that are attributed to more than one program or supporting function. Therefore, expenses require allocation on a reasonable basis that is consistently applied. All expenses, excluding depreciation and grant disbursements are allocated on the basis of estimates of time and effort.

Management has elected to omit the analysis of expenses by functional classification for the prior period ending June 30, 2018.

Income Taxes

The Charter School is a California nonprofit public benefit corporation that is exempt from income taxes under Section 501(c)(3) of the Internal Revenue Code and classified by the Internal Revenue Service as other than a private foundation. It is also exempt from state franchise and income taxes under Section 23701(d) of the California Revenue and Taxation Code. Accordingly, no provision for income taxes has been reflected in these financial statements. Income tax returns for 2015 and forward may be audited by regulatory agencies; however, the Charter School is not aware of any such actions at this time.

The Charter School has adopted Financial Accounting Standards Board (FASB) Accounting Standards Codification (ASC) Topic 740 that clarifies the accounting for uncertainty in tax positions taken or expected to be taken on a tax return and provides that the tax effects from an uncertain tax position can be recognized in the financial statements only if, based on its merits, the position is more likely than not to be sustained on audit by the taxing authorities. Management believes that all tax positions taken to date are highly certain, and, accordingly, no accounting adjustment has been made to the financial statements.

Use of Estimates

The preparation of financial statements in conformity with generally accepted accounting principles requires the Charter School to make estimates and assumptions that affect the reported amounts of assets and liabilities at the date of the financial statements and the reported amounts of revenues and expenses during the reporting period. Actual results could differ from those estimates, and those differences could be material.

Recent Accounting Pronouncements

On June 21, 2018, the FASB completed its project on revenue-recognition of grants and contracts by not-for-profit entities by issuing Accounting Standards Update (ASU) No. 2018-08, *Not-for-Profit Entities (Topic 958): Clarifying the Scope and the Accounting Guidance for Contributions Received and Contributions Made.* The amendments in the Update provide a more robust framework for determining whether a transaction should be accounted for as a contribution or as an exchange transaction.

NOTES TO FINANCIAL STATEMENTS JUNE 30, 2019

Specifically, the amendments in the Update:

- Clarify how a not-for-profit entity determines whether a resource provider is participating in an exchange transaction or a contribution
- Help an entity to evaluate whether contributions are conditional or unconditional by stating that a conditional contribution must have (1) a barrier that must be overcome and (2) a right of return or release of obligation
- Modify the simultaneous release option currently in generally accepted accounting principles (GAAP), which allows a not-for-profit entity to recognize a restricted contribution directly in unrestricted net assets/net assets without donor restrictions if the restriction is not in the same period that revenue is recognized.

The ASU is effective for the Charter School for the year ended June 30, 2020. Management is evaluating the impact of the adoption of this standard.

Change in Accounting Policy

As of July 1, 2019, the Charter School adopted the provisions of Accounting Standards Update (ASU) 2016-14, *Presentation of Financial Statements for Not-For-Profit Entities*. The provisions of the ASU replace the existing three classes of net assets with two new classes (net assets without donor restrictions and net assets with donor restrictions) and enhance the disclosure requirements for the Charter School's donor restricted endowment funds and underwater endowments. The ASU introduces new disclosure requirements to provide information about what is included or excluded from the Charter School's intermediate measure of operations as well as disclosures to improve a financial statement user's ability to assess the Charter School's liquidity and exposure to risk. The ASU also introduces new reporting requirements to present expenses by both function and natural classification in a single location and to present investment returns on the statements of activities net of external and direct internal investment expenses.

The amendments should be applied on a retrospective basis; however, if presenting comparative financial statements, the ASU allows for the option to omit, for any periods presented before the period of adoption, the analysis of expenses by both natural classification and functional classification (the separate presentation of expenses by functional classification and expenses by natural classification is still required), and the disclosure about liquidity and availability of resources. The Charter School has elected not to present comparative information for these amendments.

The Charter School has adopted this standard as management believes the standard improves the usefulness and understandability of the Charter School's financial reporting.

Adjustments Resulting from Change in Accounting Policy

As disclosed above, the Charter School adopted the provisions of ASU 2016-14, Presentation of Financial Statements for Not-For-Profit Entities as of June 30, 2019. As a part of the adoption, changes were made to the presentation of the financial statements and the classification of net assets. Following is a summary of the effects of the change in accounting policy in the Charter School's June 30, 2018 net assets.

NOTES TO FINANCIAL STATEMENTS JUNE 30, 2019

The effect on the Charter School's statement of activities as of June 30, 2018 is as follows:

	Previously Reported	doption of SU 2016-14	As Adjusted	
Net assets, beginning of the year Unrestricted Net assets without donor restrictions	\$ 1,248,686	\$ (1,248,686) 1,248,686	\$	- 1,248,686
Net assets, end of the year Unrestricted Net assets without donor restrictions	\$ 1,153,086	\$ (1,153,086) 1,153,086	\$	- 1,153,086

NOTE 2 - CASH AND CASH EQUIVALENTS

Cash at June 30, 2019 and 2018, consisted of the following:

	2019				_	20)18		
	Reported Bank			F	Reported		Bank		
Deposits		Amount Balance			/	Amount	Balance		
Cash on hand and in banks	\$	152,872	\$	198,166	\$	595,726	\$	1,262,083	
Cash with San Diego County									
Investment Pool		82,450		N/A		62,058		N/A	
	\$	235,322	\$	198,166	\$	657,784	\$	1,262,083	

Cash balances held in banks are insured up to \$250,000 by the Federal Deposit Insurance Corporation (FDIC). MSA San Diego maintains its cash in bank deposit accounts that at times may exceed insured limits. MSA San Diego has not experienced any losses in such accounts. At June 30, 2019 and 2018, MSA San Diego had \$195,401 and \$654,179 in excess of insured limits.

NOTES TO FINANCIAL STATEMENTS JUNE 30, 2019

NOTE 3 - LIQUIDITY AND AVAILABILITY

Financial assets for general expenditure, that is, without donor or other restrictions limiting their use, within one year of the statement of financial position date, comprises the following:

	 2019	 2018
Financial Assets:		
Cash and cash equivalents	\$ 235,322	\$ 657,784
Accounts receivable	133,499	271,945
Prepaid expenses and other assets	 291	 128,519
Financial Assets, at year end	485,513	1,058,248
Less those unavailable for general expenditures within one year, due to:		
Designated net assets	 (237,447)	 (349,323)
Financial assets available to meet cash needs for general expenditures		
within one year	\$ 248,066	\$ 708,925

NOTE 4 - RESTRICTED CASH

Restricted cash arises from conditions required by the various financing arrangements. Financial statement classification is based on whether the restricted cash is held to satisfy current or long-term obligations. Restricted cash at June 30, 2019 and 2018, was comprised of the following:

	 2019	2018		
Current restricted cash	\$ 106,607	\$	106,607	

Restricted cash balances held in banks are insured up to \$250,000 by the Federal Deposit Insurance Corporation (FDIC). MSA San Diego maintains its restricted cash in bank deposit accounts that at times may exceed insured limits. MSA San Diego has not experienced any losses in such accounts. At June 30, 2019 and 2018, MSA San Diego had \$0 and \$0, respectively, in excess of insured limits.

NOTES TO FINANCIAL STATEMENTS JUNE 30, 2019

NOTE 5 - INVESTMENTS

Summary of Investments

Investments as of June 30, 2019 and 2018, are classified in the accompanying financial statements as follows:

		2019		2018
	R	eported	R	eported
Investment Type	A	mount	Amount	
San Diego County Pooled Investment Funds	\$	82,450	\$	62,058

All assets have been valued using a market approach, with quoted market prices.

Interest Rate Risk

Interest rate risk is the risk that changes in market interest rates will adversely affect the fair value of an investment. Generally, the longer the maturity of an investment, the greater the sensitivity of its fair value to changes in market interest rates. MSA San Diego does not have a formal investment policy that limits investment maturities as a means of managing its exposure to fair value losses arising from increasing interest rates. MSA San Diego manages its exposure to interest rate risk by investing in the County Pool.

Weighted Average Maturity

MSA San Diego monitors the interest rate risk inherent in its portfolio by measuring the weighted average maturity of its portfolio.

		/	2019			2018	
	R	eported	Weighted Average	Weighted Average Reported			
Investment Type	A	mount	Days to Maturity	A	Amount	Days to Maturity	
San Diego County Pooled							
Investment Funds	\$	82,450	528	\$	62,058	370	

NOTE 6 - MARKET VALUE OF FINANCIAL ASSETS AND LIABILITIES

MSA San Diego determines the fair market values of certain financial instruments based on the fair value hierarchy established in FASB ASC 820-10-50, which requires an entity to maximize the use of observable inputs and minimize the use unobservable inputs when measuring fair value. The standard describes three levels of inputs that may be used to measure fair value.

NOTES TO FINANCIAL STATEMENTS JUNE 30, 2019

The following provides a summary of the hierarchical levels used to measure fair value:

Level 1 - Quoted prices in active markets for identical assets or liabilities that the reporting entity has the ability to access at the measurement date. Level 1 asset and liabilities may include debt and equity securities that are traded in an active exchange market and that are highly liquid and are actively traded in over-the-counter markets.

Level 2 - Observable inputs other than Level 1 prices such as quoted prices for similar assets or liabilities; quoted prices in markets that are not active; or other inputs that are observable or can be corroborated by observable market data for substantially the full term of the assets or liabilities. Level 2 assets and liabilities may include debt securities with quoted prices that are traded less frequently than exchange-traded instruments and other instruments whose value is determined using a pricing model with inputs that are observable in the market or can be derived principally from or corroborated by observable market data. This category generally includes U.S. Government and agency mortgage-backed debt securities, corporate debt securities, derivative contracts, residential mortgage, and loans held-for-sale.

Level 3 - Unobservable inputs that are supported by little or no market activity and that are significant to the fair value of the assets or liabilities. Level 3 assets and liabilities include financial instruments whose value is determined using pricing models, discounted cash flow methodologies, or similar techniques, as well as instruments for which the determination of fair value requires significant management judgment or estimation. This category generally includes certain private equity investments, retained residual interests in securitizations, residential MSRs, asset-backed securities (ABS), highly structured or long-term derivative contracts and certain collateralized debt obligations (CDO) where independent pricing information was not able to be obtained for a significant portion of the underlying assets.

Uncategorized - Investments in the San Diego County Treasury Investment Pools are not measured using the input levels above because MSA San Diego's transactions are based on a stable net asset value per share. All contributions and redemptions are transacted at \$1.00 net asset value per share.

MSA San Diego's fair value measurements are as follows at June 30, 2019 and 2018:

		2019				2018			
	Reported			R	eported				
Investment Type	A	Amount		Uncatergorized		Amount		Uncatergorized	
San Diego County Pooled									
Investment Funds	\$	82,450	\$	82,450	\$	62,058	\$	62,058	

NOTES TO FINANCIAL STATEMENTS JUNE 30, 2019

NOTE 7 - ACCOUNTS RECEIVABLE

Accounts receivable at June 30, 2019 and 2018, consisted of the following:

 2019		2018	
\$ -	\$	158,421	
56,297		64,072	
77,202		39,073	
 -		10,379	
\$ 133,499	\$	271,945	
\$	\$ - 56,297 77,202	\$ - \$ 56,297 77,202 -	

NOTE 8 - INTERCOMPANY RECEIVABLE

The intercompany receivable results from a net cumulative difference between resources provided by Magnolia Educational and Research Foundation (Foundation) to MSA San Diego and reimbursement for those resources from MSA San Diego to the Foundation, and cash transfers for cash flow purposes. MSA San Diego and the Foundation are related because they are the same legal entity; share the same tax identification number, governed by the same board of directors and share key management personnel. At June 30, 2019 and 2018, MSA San Diego had an intercompany receivable balance of \$116,401 and \$0, respectively, from the Foundation.

NOTE 9 - PREPAID EXPENSES AND OTHER CURRENT ASSETS

Prepaid expenses at June 30, 2019 and 2018, consisted of the following:

	20	19	 2018
Insurance and miscellaneous vendors	\$	291	\$ 128,519

NOTE 10 - PROPERTY AND EQUIPMENT

Property and equipment at June 30, 2019 and 2018, consisted of the following:

	2019		2018	
Computers and equipment	\$	410,868	\$	410,868
Work in progress		256,582		256,582
Subtotal		667,450		667,450
Less: accumulated depreciation		(387,776)		(372,561)
Total property and equipment	\$	279,674	\$	294,889

NOTES TO FINANCIAL STATEMENTS JUNE 30, 2019

NOTE 11 - ACCOUNTS PAYABLE

Accounts payable at June 30, 2019 and 2018, consisted of the following:

	 2019	 2018
Salaries and benefits	\$ 216,532	\$ 45,626
Vendor payable	135,221	87,373
Due to other agencies	 -	4,406
	\$ 351,753	\$ 137,405

NOTE 12 - INTERCOMPANY PAYABLE

The intercompany payable results from a net cumulative difference between resources provided by Magnolia Educational and Research Foundation (Foundation) to MSA San Diego and reimbursement for those resources from MSA San Diego to the Foundation, and cash transfers for cash flow purposes. MSA San Diego and the Foundation are related because they are the same legal entity; share the same tax identification number, governed by the same board of directors and share key management personnel. At June 30, 2019 and 2018, MSA San Diego had an intercompany payable balance of \$223,766 and \$215,638, respectively, from the Foundation.

NOTE 13 - LONG-TERM OBLIGATIONS

Debt Service Coverage and Cash Days on Hand

Under the current bonding agreement, the Lessee or Magnolia Educational and Research Foundation (MERF) is required to maintain a Debt Service Coverage Ratio of 1.10 to 1.00 and Cash Days on Hand of 45 days.

The Debt Service Coverage Ratio is calculated by dividing the Combined Net Income Available for Debt Service from MSA San Diego by the Maximum Annual Debt Service for all outstanding indebtedness. As of June 30, 2019, MSA had a (0.33) Debt Service Coverage Ratio and did not meet compliance with the 1.10 to 1.00 required ratio.

Debt Service Coverage		
Net Income	\$	(810,426)
Depreciation		15,216
Rent		473,760
Management Fees (50%)		200,546
Income Available for Coverage		(120,904)
Debt Service		473,760
Debt Service Coverage		(0.26)
Limit		1.10
Compliance		No

NOTES TO FINANCIAL STATEMENTS JUNE 30, 2019

The Days Cash on Hand is calculated by reducing non-cash expenses from total expenses and divided by 365 days. As of June 30, 2019, MSA San Diego had 51 days cash on hand and was in compliance with the 45 days required.

Days Cash	on Hand
Total Expenses	\$ 1,700,869
Depreciation	15,216
Cash Expenses	1,685,653
Expense/Day	4,618
Cash	235,322
Days Cash on Hand	51
Limit	45
Compliance	Yes

Charter School Facilities Program

MSA San Diego has been approved by the State of California's Charter School Facilities Program for \$3,036,122 for constructing a new facility which will cost the same amount. The State will fund 50 percent of the total amount of \$3,036,122; the State will fund 50 percent of the total project cost through a loan in the amount of \$1,518,061 and the other 50 percent through a grant in the amount of \$1,518,061. The loan has an annual interest rate of 2.00 percent and it matures 30 years after the completion of the project, which is estimated to be in the middle of calendar year 2016. The repayment schedule will be determined after completion of the project. The State Controller's Office will deduct the loan payments from MSA San Diego's State School Fund Apportionments. The outstanding loan balance as of June 30, 2019 and 2018, was \$151,806 and \$151,806, respectively.

NOTE 14 – NET ASSETS

Net assets consist of the following at June 30, 2019:

	2019		2018	
Net Assets without Donor Restrictions				
Designated for State programs	\$	237,447	\$	349,323
Unrestricted		105,213		803,763
Total Net Assets without Donor Restrictions	\$	342,660	\$	1,153,086

NOTES TO FINANCIAL STATEMENTS JUNE 30, 2019

NOTE 15 - FACILITIES USE AGREEMENT

Magnolia Science Academy San Diego renewed a Facilities Use Agreement with San Diego Unified School District (SDUSD) for the sole purpose of operating MSA San Diego education programs and related Charter School activities. The terms of this agreement are renewed annually and include rental fees shall that shall be paid on the first of every month. The Pro-Rata Share of Facilities Cost for the year ended June 30, 2019, was \$721,589.

NOTE 16 - RELATED PARTY TRANSACTIONS

MSA San Diego is part of the Foundation. MSA San Diego pays the Foundation management fees for services received. The amount is calculated based on management assessment. The amount of management fees paid to the Foundation for fiscal year ended June 30, 2019 and 2018, is \$401,092 and \$324,470, respectively.

NOTE 17 - EMPLOYEE RETIREMENT SYSTEMS

Qualified employees are covered under multiple-employer defined benefit pension plans maintained by agencies of the State of California. Academic employees are members of the California State Teachers' Retirement System (CalSTRS) and classified employees are members of the California Public Employees' Retirement System (CalPERS).

The risks of participating in these multi-employer defined benefit pension plans are different from single-employer plans because: (a) assets contributed to the multi-employer plan by one employer may be used to provide benefits to employees of other participating employers, (b) the required member, employer, and State contribution rates are set by the California Legislature, and (c) if MSA San Diego chooses to stop participating in the multi-employer plan, it may be required to pay a withdrawal liability to the plan. MSA San Diego has no plans to withdraw from this multi-employer plan.

The details of each plan are as follows:

California State Teachers' Retirement System (CalSTRS)

Plan Description

MSA San Diego contributes to the State Teachers Retirement Plan (STRP) administered by the California State Teachers' Retirement System (CalSTRS). STRP is a cost-sharing multiple-employer public employee retirement system defined benefit pension plan. Benefit provisions are established by State statutes, as legislatively amended, within the State Teachers' Retirement Law.

A full description of the pension plan regarding benefit provisions, assumptions (for funding, but not accounting purposes), and membership information is listed in the June 30, 2017, annual actuarial valuation report, Defined Benefit Program Actuarial Valuation. This report and CalSTRS audited financial information are publicly available reports that can be found on the CalSTRS website under Publications at: http://www.calstrs.com/member-publications.

NOTES TO FINANCIAL STATEMENTS JUNE 30, 2019

Benefits Provided

The STRP provides retirement, disability and survivor benefits to beneficiaries. Benefits are based on members' final compensation, age and years of service credit. Members hired on or before December 31, 2012, with five years of credited service are eligible for the normal retirement benefit at age 60. Members hired on or after January 1, 2013, with five years of credited service are eligible for the normal retirement benefit at age 62. The normal retirement benefit is equal to 2.0 percent of final compensation for each year of credited service.

The STRP is comprised of four programs: Defined Benefit Program, Defined Benefit Supplement Program, Cash Balance Benefit Program and Replacement Benefits Program. The STRP holds assets for the exclusive purpose of providing benefits to members and beneficiaries of these programs. CalSTRS also uses plan assets to defray reasonable expenses of administering the STRP. Although CalSTRS is the administrator of the STRP, the State is the sponsor of the STRP and obligor of the trust. In addition, the State is both an employer and nonemployer contributing entity to the STRP.

MSA San Diego contributes exclusively to the STRP Defined Benefit Program, thus disclosures are not included for the other plans.

The STRP provisions and benefits in effect at June 30, 2019, are summarized as follows:

	STRP Defined Benefit Program		
	On or before On or after		
Hire date	December 31, 2012	January 1, 2013	
Benefit formula	2% at 60	2% at 62	
Benefit vesting schedule	5 years of service	5 years of service	
Benefit payments	Monthly for life	Monthly for life	
Retirement age	60	62	
Monthly benefits as a percentage of eligible compensation	2.0% - 2.4%	2.0% - 2.4%	
Required employee contribution rate	10.25%	10.205%	
Required employer contribution rate	16.28%	16.28%	
Required state contribution rate	9.828%	9.828%	

Contributions

Required member, Charter School and State of California contributions rates are set by the California Legislature and Governor and detailed in Teachers' Retirement Law. The contributions rates are expressed as a level percentage of payroll using the entry age normal actuarial method. In accordance with AB 1469, employer contributions into the CalSTRS will be increasing to a total of 19.1 percent of applicable member earnings phased over a seven year period. The contribution rates for each plan for the year ended June 30, 2019 and 2018, are presented above and MSA San Diego's total contributions were \$240,780 and \$201,763, respectively.

NOTES TO FINANCIAL STATEMENTS JUNE 30, 2019

California Public Employees Retirement System (CalPERS)

Plan Description

Qualified employees are eligible to participate in the School Employer Pool (SEP) under the California Public Employees' Retirement System (CalPERS), a cost-sharing multiple-employer public employee retirement system defined benefit pension plan administered by CalPERS. Benefit provisions are established by State statutes, as legislatively amended, within the Public Employees' Retirement Law.

A full description of the pension plan regarding benefit provisions, assumptions (for funding, but not accounting purposes), and membership information is listed in the June 30, 2017, annual actuarial valuation report, Schools Pool Actuarial Valuation. This report and CalPERS audited financial information are publicly available reports that can be found on the CalPERS website under Forms and Publications at: https://www.calpers.ca.gov/page/forms-publications.

Benefits Provided

CalPERS provides service retirement and disability benefits, annual cost of living adjustments and death benefits to plan members, who must be public employees and beneficiaries. Benefits are based on years of service credit, a benefit factor and the member's final compensation. Members hired on or before December 31, 2012, with five years of total service are eligible to retire at age 50 with statutorily reduced benefits. Members hired on or after January 1, 2013, with five years of total service are eligible to retire at eligible to retire at age 52 with statutorily reduced benefits. All members are eligible for non-duty disability benefits after five years of service. The Basic Death Benefit is paid to any member's beneficiary if the member dies while actively employed. An employee's eligible survivor may receive the 1957 Survivor Benefit if the member dies while actively employed, is at least age 50 (or 52 for members hired on or after January 1, 2013), and has at least five years of credited service. The cost of living adjustments for each plan are applied as specified by the Public Employees' Retirement Law.

The CalPERS provisions and benefits in effect at June 30, 2019, are summarized as follows:

	School Employer Pool (CalPERS)		
	On or before On or afte		
Hire date	December 31, 2012	January 1, 2013	
Benefit formula	2% at 55	2% at 62	
Benefit vesting schedule	5 years of service	5 years of service	
Benefit payments	Monthly for life	Monthly for life	
Retirement age	55	62	
Monthly benefits as a percentage of eligible compensation	1.1% - 2.5%	1.0% - 2.5%	
Required employee contribution rate	7.00%	7.00%	
Required employer contribution rate	18.062%	18.062%	

NOTES TO FINANCIAL STATEMENTS JUNE 30, 2019

Contributions

Section 20814(c) of the California Public Employees' Retirement Law requires that the employer contribution rates for all public employers be determined on an annual basis by the actuary and shall be effective on the July 1 following notice of a change in the rate. Total plan contributions are calculated through the CalPERS annual actuarial valuation process. The actuarially determined rate is the estimated amount necessary to finance the costs of benefits earned by employees during the year, with an additional amount to finance any unfunded accrued liability. MSA San Diego is required to contribute the difference between the actuarially determined rate and the contribution rate of employees. The contributions rates are expressed as percentage of annual payroll. The contribution rates for each plan for the year ended June 30, 2019 and 2018, are presented above and the total Charter School contributions were \$64,037 and \$28,775, respectively.

On Behalf Payments

The State of California makes contributions to CalSTRS and CalPERS on behalf of the School. These payments consist of State General Fund contributions to CalSTRS in the amount of \$235,821 (9.828 percent of salaries subject to CalSTRS and SB 90 contribution) and to CalPERS in the amount of \$13,108 (SB 90 contribution only. Senate Bill 90 (Chapter 33, Statutes of 2019), which was signed by the Governor on June 27, 2019, appropriated for an additional 2018-2019 contribution on-behalf of school employers of \$2.2456 billion for CalSTRS and \$904 million for CalPERS. Under accounting principles generally accepted in the United States of America, these amounts are to be reported as revenues and expenditures. Accordingly, both amounts have been recorded in these financial statements.

NOTE 18 - CONTINGENCIES

Grants

MSA San Diego has received State and Federal funds for specific purposes that are subject to review and audit by the grantor agencies. The LAUSD Office of Inspector General has been in the process of reviewing prior year's activity. Per the LAUSD Office of Inspector General letter dated November 6, 2017, "unless the Office of Inspector General receives new information or is directed otherwise by the Board, the office of Inspector General will not be moving forward on this matter at this time." Although such audits could generate disallowances under terms of the grants, it is believed that any reimbursement, if required, would not be material.

Litigation

MSA San Diego is not currently a party to any legal proceedings.

NOTES TO FINANCIAL STATEMENTS JUNE 30, 2019

NOTE 19 - PARTICIPATION IN JOINT POWERS AUTHORITY

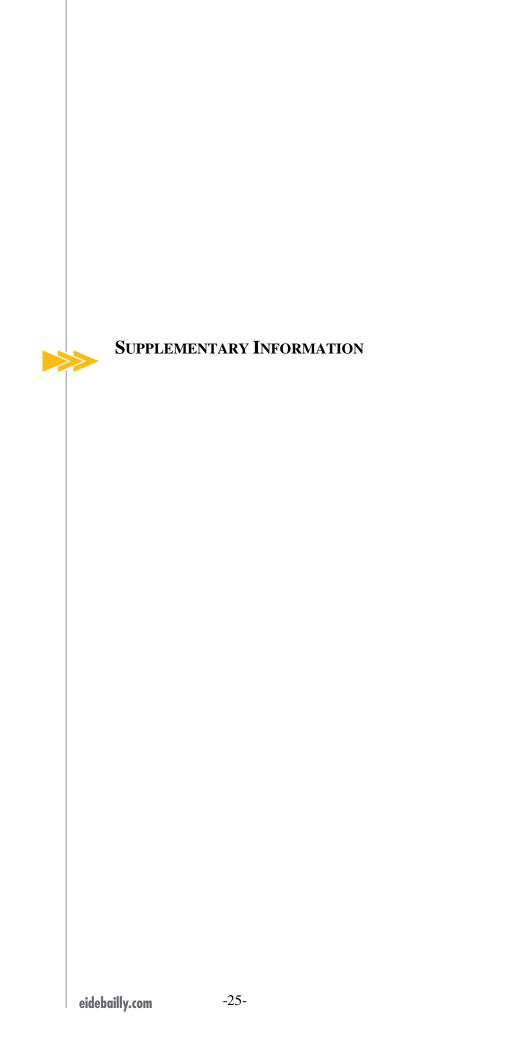
MSA San Diego are a participant in the California Charter Schools Joint Powers Authority (CCS-JPA) *dba* CharterSAFE for risk management services for workers' compensation and charter school liability insurance. The relationship between MSA San Diego and CharterSAFE is such that CharterSAFE is not considered a component unit of MSA San Diego for financial reporting purposes.

CharterSAFE has budgeting and financial reporting requirements independent of member units and CharterSAFE's financial statements are not presented in these financial statements; however, transactions between CharterSAFE and MSA San Diego are included in these statements. Audited financial statements for CharterSAFE were not available for fiscal year 2018-2019 at the time this report was issued. However, financial statements should be available from the respective agency.

During the year ended June 30, 2019 and 2018, MSA San Diego made payments of \$38,077 and \$43,695, respectively, to CharterSAFE for services received. At June 30, 2019 and 2018, respectively, MSA San Diego had no recorded accounts receivable or accounts payable to CharterSAFE.

NOTE 20 - SUBSEQUENT EVENTS

MSA San Diego's management has evaluated events or transactions that may occur for potential recognition or disclosure in the financial statements through December 15, 2019, which is the date the financial statements were available to be issued. Management has determined that there were no subsequent events or transactions, other than those noted below, that would have a material impact on the current year financial.



LOCAL EDUCATION AGENCY ORGANIZATION STRUCTURE JUNE 30, 2019

ORGANIZATION

Magnolia Science Academy San Diego (Charter Number 0698) was granted on July 1, 2005, by the San Diego Unified School District. MSA San Diego operates one school, grades six through eight.

BOARD OF DIRECTORS

<u>MEMBER</u>	<u>OFFICE</u>	TERM EXPIRES
Rabbi Haim Beliak	Chair	February 8, 2022
Dr. Umit Yapanel	Vice Chair	October 11, 2022
Ms. Sandra Covarrubias	Director	August 10, 2022
Dr. Salih Dikbas	Director	December 10, 2019
Mr. Shohrat Glediyev	Director	March 11, 2020
Mrs. Diane Gonzalez	Director	December 10, 2019
Mr. Serdar Orazov	Director	September 9, 2020

ADMINISTRATION

Alfredo Rubalcava Nanie Montijo Chief Executive Officer, Superintendent Chief Financial Officer

SCHEDULE OF AVERAGE DAILY ATTENDANCE FOR THE YEAR ENDED JUNE 30, 2019

	Final Report		
	Second Period	Annual	
	Report	Report	
CHARTER SCHOOL			
Regular ADA			
Fourth through sixth	141.79	140.49	
Seventh and eighth	244.46	243.16	
Total Regular ADA	386.25	383.65	
Classroom based ADA			
Fourth through sixth	141.79	140.49	
Seventh and eighth	244.46	243.16	
Total Classroom based ADA	386.25	383.65	

MSA San Diego operated a short-term independent study program.

SCHEDULE OF INSTRUCTIONAL TIME FOR THE YEAR ENDED JUNE 30, 2019

	1986-87	2018-19	Number of Days		
	Minutes	Actual	Traditional	Multitrack	
Grade Level	Requirement	Minutes	Calendar	Calendar	Status
Grade 6	54,000	59,826	178	N/A	Complied
Grades 7 - 8	54,000				
Grade 7		59,826	178	N/A	Complied
Grade 8		59,826	178	N/A	Complied

RECONCILIATION OF ANNUAL FINANCIAL REPORT WITH AUDITED FINANCIAL STATEMENTS FOR THE YEAR ENDED JUNE 30, 2019

Summarized below are the net assets reconciliations between the Unaudited Actual Financial Report and the audited financial statements.

NET ASSETS

Increase (Decrease) in:	
mercuse (Beercuse) m.	
Cash and cash equivalents	(106,607)
Intercompany receivable	116,401
Prepaid expenses and other current assets	8,816
Restricted cash	106,607
(Increase) Decrease in:	
Accounts payable	98,547
Intercompany payable	(223,766)
Net Assets, June 30, 2019,	
Audited Financial Statement	\$ 342,660
Prepaid expenses and other current assets Restricted cash (Increase) Decrease in: Accounts payable Intercompany payable Net Assets, June 30, 2019,	8,816 106,607 98,547 (223,766

NOTE TO SUPPLEMENTARY INFORMATION JUNE 30, 2019

NOTE 1 - PURPOSE OF SUPPLEMENTARY SCHEDULES

Local Education Agency Organization Structure

This schedule provides information about the school operated, members of the governing board, and members of the administration.

Schedule of Average Daily Attendance

Average daily attendance (ADA) is a measurement of the number of pupils attending classes of MSA San Diego. The purpose of attendance accounting from a fiscal standpoint is to provide the basis on which apportionments of State funds are made to local education agencies. This schedule provides information regarding the attendance of students at various grade levels and in different programs.

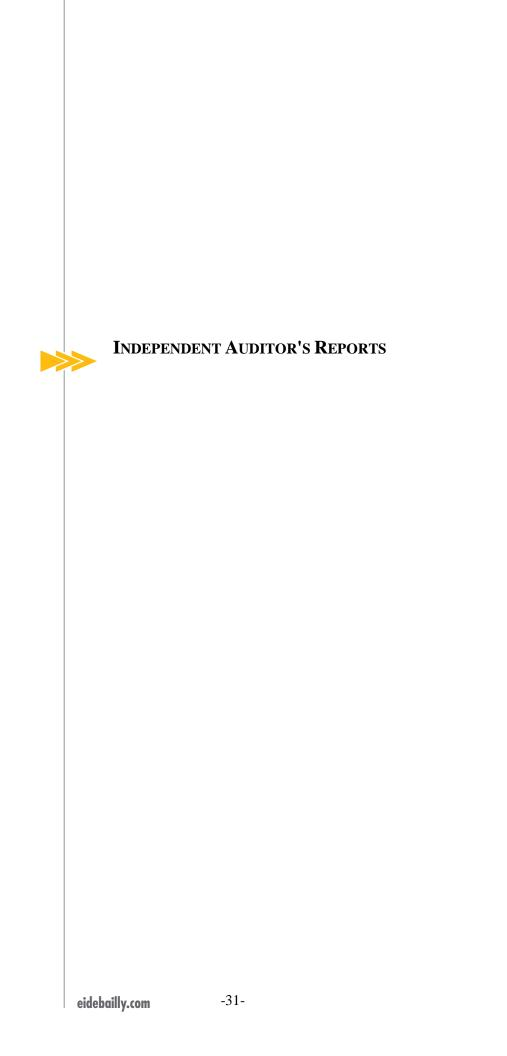
Schedule of Instructional Time

This schedule presents information on the amount of instructional time offered by MSA San Diego and whether MSA San Diego complied with the provisions of *Education Code* Sections 47612 and 47612.5, if applicable.

Charter schools must maintain their instructional minutes at the 1986-87 requirements, as required by *Education Code* Section 47612.5.

Reconciliation of Annual Financial Report With Audited Financial Statements

This schedule provides the information necessary to reconcile the net assets of all funds reported on the Unaudited Actual Financial Report to the audited financial statements.





CPAs & BUSINESS ADVISORS

INDEPENDENT AUDITOR'S REPORT ON INTERNAL CONTROL OVER FINANCIAL REPORTING AND ON COMPLIANCE AND OTHER MATTERS BASED ON AN AUDIT OF FINANCIAL STATEMENTS PERFORMED IN ACCORDANCE WITH GOVERNMENT AUDITING STANDARDS

Governing Board Magnolia Science Academy San Diego (A California Nonprofit Public Benefit Corporation) San Diego, California

We have audited, in accordance with the auditing standards generally accepted in the United States of America and the standards applicable to financial audits contained in *Government Auditing Standards* issued by the Comptroller General of the United States, the financial statements of Magnolia Science Academy San Diego (MSA San Diego) which comprise the statement of financial position as of June 30, 2019, and the related statements of activities and cash flows for the fiscal year then ended, and the related notes to the financial statements, and have issued our report thereon dated December 15, 2019.

Internal Control Over Financial Reporting

In planning and performing our audit of the financial statements, we considered MSA San Diego's internal control over financial reporting (internal control) to determine the audit procedures that are appropriate in the circumstances for the purpose of expressing our opinions on the financial statements, but not for the purpose of expressing an opinion on the effectiveness of MSA San Diego's internal control. Accordingly, we do not express an opinion on the effectiveness of MSA San Diego's internal control.

A *deficiency in internal control* exists when the design or operation of a control does not allow management or employees, in the normal course of performing their assigned functions, to prevent, or detect and correct, misstatements on a timely basis. A *material weakness* is a deficiency, or a combination of deficiencies, in internal control, such that there is a reasonable possibility that a material misstatement of MSA San Diego's financial statements will not be prevented, or detected and corrected on a timely basis. A *significant deficiency* is a deficiency, or a combination of deficiencies, in internal control that is less severe than a material weakness, yet important enough to merit attention by those charged with governance.

Our consideration of internal control was for the limited purpose described in the first paragraph of this section and was not designed to identify all deficiencies in internal control that might be material weaknesses or significant deficiencies. Given these limitations, during our audit we did not identify any deficiencies in internal control that we consider to be material weaknesses. However, material weaknesses may exist that have not been identified.

Compliance and Other Matters

As part of obtaining reasonable assurance about whether MSA San Diego's financial statements are free from material misstatement, we performed tests of its compliance with certain provisions of laws, regulations, contracts, and grant agreements, noncompliance with which could have a direct and material effect on the determination of financial statement amounts. However, providing an opinion on compliance with those provisions was not an objective of our audit, and accordingly, we do not express such an opinion. The results of our tests disclosed no instances of noncompliance or other matters that are required to be reported under *Government Auditing Standards*.

We noted certain matters that we reported to management of MSA San Diego in a separate letter dated December 15, 2019.

Purpose of This Report

The purpose of this report is solely to describe the scope of our testing of internal control and compliance and the results of that testing, and not to provide an opinion on the effectiveness of MSA San Diego's internal control or on compliance. This report is an integral part of an audit performed in accordance with *Government Auditing Standards* in considering MSA San Diego's internal control and compliance. Accordingly, this communication is not suitable for any other purpose.

Each Bailly LLP

Rancho Cucamonga, California December 15, 2019



CPAs & BUSINESS ADVISORS

INDEPENDENT AUDITOR'S REPORT ON STATE COMPLIANCE

Governing Board Magnolia Science Academy San Diego (A California Nonprofit Public Benefit Corporation) San Diego, California

Report on State Compliance

We have audited Magnolia Science Academy's (MSA San Diego) compliance with the types of compliance requirements as identified in the 2018-2019 Guide for Annual Audits of K-12 Local Education Agencies and State Compliance Reporting that could have a direct and material effect on each of MSA San Diego's State government programs as noted below for the year ended June 30, 2019.

Management's Responsibility

Management is responsible for compliance with the requirements of State laws, regulations, and the terms and conditions of its State awards applicable to its State programs.

Auditor's Responsibility

Our responsibility is to express an opinion on compliance of each of MSA San Diego's State programs based on our audit of the types of compliance requirements referred to above. We conducted our audit in accordance with auditing standards generally accepted in the United States of America; the standards applicable to financial audits contained in *Government Auditing Standards*, issued by the Comptroller General of the United States; and the 2018-2019 Guide for Annual Audits of K-12 Local Education Agencies and State Compliance Reporting. These standards require that we plan and perform the audit to obtain reasonable assurance about whether noncompliance with the compliance requirements referred to above that could have a material effect on the applicable government programs noted below. An audit includes examining, on a test basis, evidence about MSA San Diego's compliance with those requirements and performing such other procedures as we considered necessary in the circumstances. We believe that our audit provides a reasonable basis for our opinions. Our audit does not provide a legal determination of MSA San Diego's compliance with those requirements.

Unmodified Opinion

In our opinion, MSA San Diego complied, in all material respects, with the compliance requirements referred to above that are applicable to the government programs noted below that were audited for the year ended June 30, 2019.

In connection with the audit referred to above, we selected and tested transactions and records to determine MSA San Diego's compliance with the State laws and regulations applicable to the following items:

	Procedures Performed
LOCAL EDUCATION AGENCIES OTHER THAN CHARTER SCHOOLS	
Attendance	No, see below
Teacher Certification and Misassignments	No, see below
Kindergarten Continuance	No, see below
Independent Study	No, see below
Continuation Education	No, see below
Instructional Time	No, see below
Instructional Materials	No, see below
Ratios of Administrative Employees to Teachers	No, see below
Classroom Teacher Salaries	No, see below
Early Retirement Incentive	No, see below
Gann Limit Calculation	No, see below
School Accountability Report Card	No, see below
Juvenile Court Schools	No, see below
Middle or Early College High Schools	No, see below
K-3 Grade Span Adjustment	No, see below
Transportation Maintenance of Effort	No, see below
Apprenticeship: Related and Supplemental Instruction	No, see below
Comprehensive School Safety Plan	No, see below
District of Choice	No, see below
SCHOOL DISTRICTS, COUNTY OFFICES OF EDUCATION, AND CHARTER SCHOOLS	
California Clean Energy Jobs Act	Yes
After/Before School Education and Safety Program:	200
General Requirements	No, see below
After School	No, see below
Before School	No, see below
Proper Expenditure of Education Protection Account Funds	Yes
Unduplicated Local Control Funding Formula Pupil Counts	Yes
Local Control Accountability Plan	Yes
Independent Study - Course Based	No, see below
F	
CHARTER SCHOOLS	V
Attendance	Yes
Mode of Instruction	Yes
Non classroom-Based Instruction/Independent Study for Charter Schools	No, see below
Determination of Funding for Non classroom-Based Instruction	No, see below
Annual Instruction Minutes Classroom-Based	Yes
Charter School Facility Grant Program	No, see below

Programs listed above for local education agencies are not applicable to charter schools; therefore, we did not perform any related procedures.

MSA San Diego does not operate a before or after school program within the After/Before School Education and Safety Program; therefore, we did not perform any related procedures.

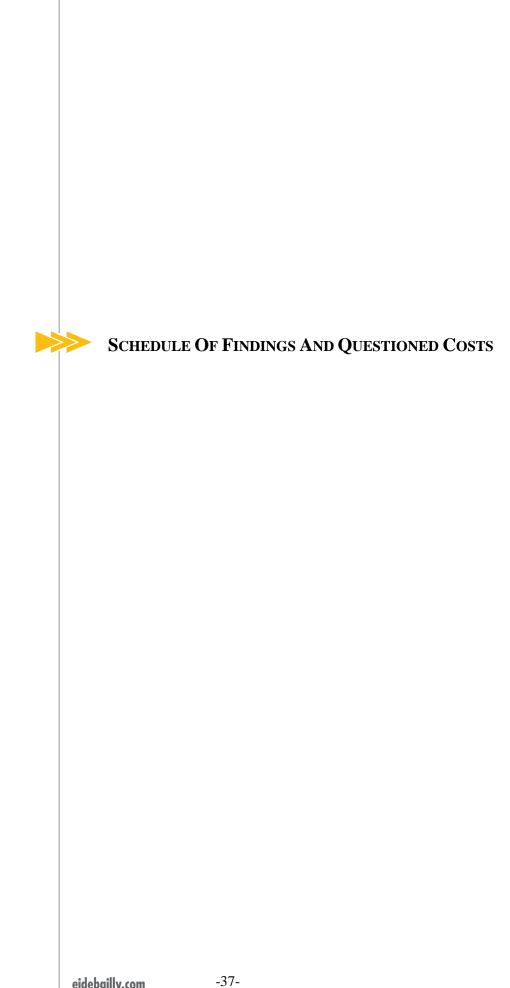
MSA San Diego does not operate Independent Study – Course Based instruction; therefore, we did not perform any related procedures.

ADA was below the threshold required for testing; therefore, we did not perform any procedures related to Non Classroom-Based Instruction/Independent Study for Charter Schools or Determination of Funding for Non Classroom-Based Instruction.

MSA San Diego did not receive funding for the Charter School Facility Grant Program; therefore, we did not perform any related procedures.

Fide Bailly LLP

Rancho Cucamonga, California December 15, 2019



SUMMARY OF AUDITOR'S RESULTS FOR THE YEAR ENDED JUNE 30, 2019

FINANCIAL STATEMENTS

Type of auditor's report issued:	Unmodified
Internal control over financial reporting:	
Material weakness identified?	No
Significant deficiency identified?	None reported
Noncompliance material to financial statements noted?	No

Type of auditor's report issued on compliance for programs:

Unmodified

FINANCIAL STATEMENT FINDINGS FOR THE YEAR ENDED JUNE 30, 2019

None reported.

STATE AWARDS FINDINGS AND QUESTIONED COSTS FOR THE YEAR ENDED JUNE 30, 2019

None reported.

SUMMARY SCHEDULE OF PRIOR AUDIT FINDINGS FOR THE YEAR ENDED JUNE 30, 2019

There were no audit findings reported in the prior year's Schedule of Findings and Questioned Costs.



CPAs & BUSINESS ADVISORS

Governing Board Magnolia Science Academy San Diego San Diego, California

In planning and performing our audit of the financial statements of Magnolia Science Academy San Diego (MSA San Diego) for the year ended June 30, 2019, we considered its internal control structure in order to determine our auditing procedures for the purpose of expressing our opinion on the financial statements and not to provide assurance on the internal control structure.

However, during our audit, we noted matters that are opportunities for strengthening internal controls and operating efficiency. The following items represent conditions noted by our audit that we consider important enough to bring to your attention. This letter does not affect our report dated December 15, 2019, on the government-wide financial statements of MSA San Diego.

Debt covenant

Observation

During the audit it was noted that the Magnolia Science Academy San Diego did not meet the Debt Service Coverage Ratio of 1.10 to 1, in accordance with debt covenant agreements for the California School Finance Authority Charter School Revenue Bonds Draw Down Series 2017A.

Recommendation

Magnolia Education Research Foundation (MERF) is required to retain an Independent Consultant to submit a written report and make recommendations within 45 days of being retained (a copy of such report and recommendations shall be filed with the Bondholder Representative and the Bond Trustee) with respect to increasing income of any School, decreasing Operating Expenses or other financial matters of any School which are relevant to increasing the Debt Service Coverage Ratio to at least the required level. MERF agrees that promptly upon the receipt of such recommendations, subject to applicable requirements or restrictions imposed by law, it shall consider revising its methods of operation and taking such other actions to comply with any reasonable recommendation of the Independent Consultant identified in the report of the Independent Consultant. Within 5 Business Days of receipt of the certificate to be delivered under this Coverage Ratio Covenant, the Bond Trustee is required to notify Registered Owners of the Obligations Outstanding of the Debt Service Coverage Ratio if the Debt Service Coverage Ratio of any School is below 1.00 to 1. So long as the Debt Service Coverage Ratio is not below 1.00 to 1, and so long as MERF shall retain an Independent Consultant and complies with such Independent Consultant's reasonable recommendations (subject to applicable requirements or restrictions imposed by law), no default or Event of Default shall be declared solely by reason of a violation of the requirements of this Coverage Ratio Covenant. Notwithstanding the foregoing provisions in this Section, the failure of any School to have a Debt Service Coverage Ratio of at least 1.00 to 1 for any Fiscal Year ending June 30, 2017 or after shall be an Event of Default under the Master Indenture.

We will review the status of the current year comments during our next audit engagement.

Erde Sailly LLP

Rancho Cucamonga, California December 15, 2019